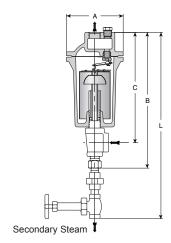


## 20-DC Series Automatic Differential Condensate Controllers

For Pressures to 250 psig (17 bar)...Capacities to 20,000 lb/hr (9,072 kg/hr)



#### **Description**

Armstrong automatic differential condensate controllers (DC) are designed to function on applications where condensate must be lifted from a drain point or in gravity drainage applications where increased velocity will aid in condensate drainage.

When lifting from the drain point, often referred to as syphon drainage, the reduction in pressure that occurs when the condensate is elevated causes a portion of it to flash back into steam.

Ordinary steam traps, unable to differentiate between flash steam and live steam, close and impede drainage. Increased velocity with gravity drainage will aid in drawing the condensate and air to the DC. This increased velocity is caused by an internal steam by-pass, controlled by a manual metering valve, so the condensate controller will automatically vent the by-pass or secondary steam. This is then directed to the condensate return line or collected for use in other heat exchangers.

### **Maximum Operating Conditions**

Maximum allowable pressure

(vessel design): 250 psig @ 450°F (17 bar @ 232°C)

Maximum operating pressure: 250 psig (17 bar)



#### **Connections**

Screwed NPT and BSPT

#### **Materials**

Body: ASTM A48 Class 30
Internals: All stainless steel—304
Valve and seat: Hardened chrome steel—17-4PH
Fittings metering valve: Metering valve—Bronze with stainless steel trim. Fittings 250# malleable iron

#### Specification

Automatic differential condensate controller, type ... in cast iron.

#### **How to Order**

- · Specify model number
- · Specify size and type of pipe connection
- Specify maximum working pressure that will be encountered or orifice size
- · Specify any options required

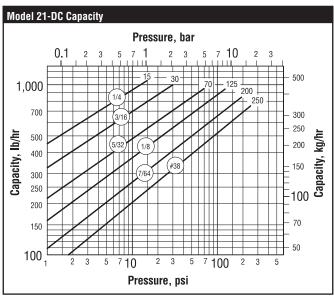
For a fully detailed certified drawing, refer to CD #1008.

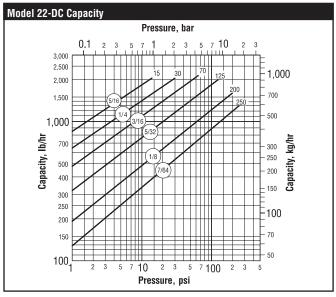
20-DC Series Differential Condensate Controllers												
Model No.	21-DC		22-DC		23-DC		24-DC		25-DC		26-DC	
Inlet & Outlet Connections	in	mm	in	mm	in	mm	in	mm	in	mm	in	mm
	1/2	15	3/4	20	1	25	1-1/4	32	1-1/2	40	2	50
Secondary Steam Connection	3/8	10	1/2	15	1/2	15	3/4	20	1	25	1	25
"A" (Diameter)	4-1/4	108	5-1/4	133	6-3/8	162	7-1/2	190	8-1/2	216	10-3/16	259
"B" (Height)	9-3/4	248	12-1/4	311	15-1/2	394	18	457	20-1/4	514	23-1/2	597
"C"	7-3/4	197	9-1/2	241	12-3/4	324	15	381	16-3/4	425	19-3/4	502
"L"	14-7/8	378	18-1/8	460	21-3/8	543	23-7/8	606	26-3/4	679	31	787
Weight lb (kg)	7 (3.2)		14 (6.4)		24 (10.9)		38 (17.2)		53 (24.0)		86 (39.0)	

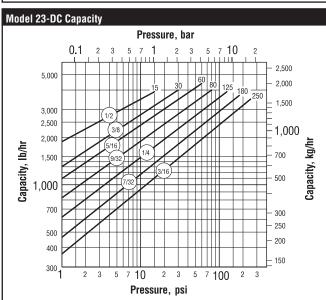
# **20-DC Series Automatic Differential Condensate Controllers**

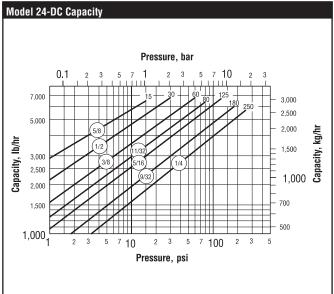
For Pressures to 250 psig (17 bar)...Capacities to 20,000 lb/hr (9,072 kg/hr)

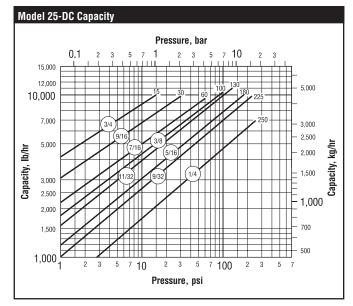


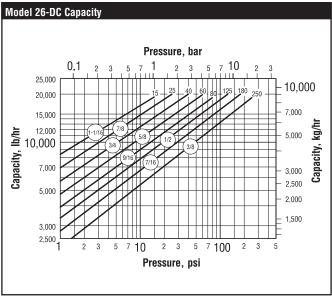












Designs, materials, weights and performance ratings are approximate and subject to change without notice. Visit armstronginternational.com for up-to-date information.