
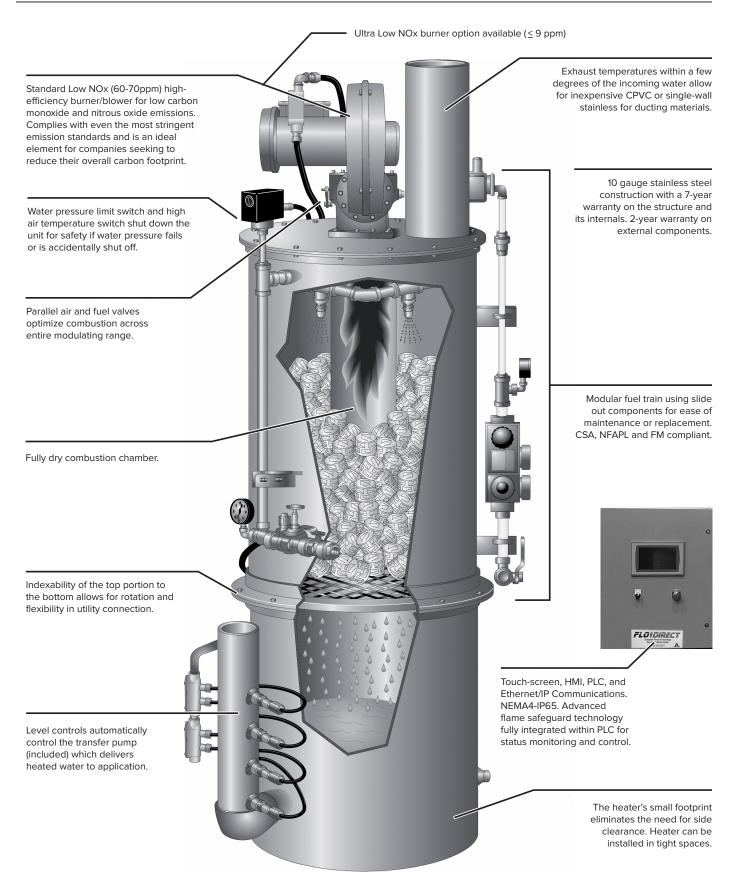


FLO-DIRECT® DIRECT-FIRE WATER HEATER SYSTEMS





Flo-Direct® Direct Gas-Fired Water Heater



 $For additional information, visit {\it armstrong} in ternational. com/products/flo-direct-gas-fired-water-heater/.$

Flo-Direct® Gas-Fired Water Heater



Armstrong Flo-Direct® gas-fired water heaters offer a complete range of high efficiency, compact, all stainless steel water heaters which are remarkably dependable, simple in design and operation, and suitable for a wide variety of hot water applications.

The Flo-Direct® gas-fired water heater can deliver fuel savings as high as 30-60% when compared to steam/water heating systems. Standard operating capacities are between 1 million and 10 million BTU per hour. Custom models with capacities up to 60 million BTU per hour are also available.

With a small footprint, 99.7% or greater high heat value (110% low heat value) heat transfer efficiencies*, remarkable dependability, ease of maintenance, and the ability to operate well with poor water quality, Armstrong Flo-Direct® gasfired water heaters are the product of choice for companies seeking to achieve Energy Conservation Measure (ECM) and Reduced Carbon Footprint objectives.

Primary Markets include:

Food Process Industries

- Washdown
- · Batch Production
- · Vessel Filling
- · Tank Cleaning
- · Bottle Warming

Concrete Plants

• Preheated water for batch production

Building Heating

- Greenhouses
 - Recirculated hot water for general building heat
- · Light Manufacturing/Warehouses
 - Recirculated hot water for general building heat
- · Distillery Warehouses
- · Aircraft Hangars

General Industry

· Boiler Make-Up Water

Customized hot water system solutions are our specialty. Multiple orientations, configurations and options are available.

The Armstrong Flo-Direct® can be provided with a variety of other equipment, including transfer pumps, storage tanks, variable frequency drive pump skids, downstream digital water temperature controls, and hose stations. Extensive customization is available to meet various application and engineering requirements, and factory testing is performed on all equipment.

Flo-Direct® Gas-Fired Water Heaters deliver unrivaled performance and efficiency

Incoming water is introduced into the top of the water heater through a series of calibrated dispersion nozzles. Cold water travels down through a bed of multifaceted stainless steel packing rings (pall rings) which break the water into smaller and smaller droplets.

A burner is mounted on top of the unit, firing downward through a centrally located flame tube. The flame tube is cooled by incoming cold water, and all of the fuel gases are consumed within this flame tube. The design allows all combustion to take place within a dry and cool environment, and produces very low levels of nitrous oxide (NO) and carbon monoxide (CO).

Heat from the flame enters the lower chamber from the bottom of the flame tube, and travels slowly upward through the packing rings. Efficient heat transfer occurs as the descending water comes in contact with the rising hot gases as both pass through the bed of packing rings in opposite directions

This "rain" of hot water then falls into the lower chamber and is pumped out to a storage tank. Water temperatures up to 185°F (85°C) are available within two minutes after the unit starts.

The user programs the outlet water temperature on the heater's touchscreen interface.

The products of combustion are vented out of the top of the unit, and this exhaust is typically within a few degrees of incoming water temperature.

Features

- · Meets multiple global water quality standards (Page 4)
- · No internal moving parts
- · Low-temperature exhaust
- 99.7% or greater high heat value efficiency
- · Water treatment not required
- · Stainless steel construction
- · Takes up minimal floor space
- Seven year warranty on structure/two years on all other components

Engineered Solutions

Armstrong can provide integrated engineering, hot water systems with multiple water heaters, system pumps, and storage tanks. Controls are Ethernet-based and configured at the factory before shipping, allowing for plug-and-play integration onsite.



Flo-Direct® Direct Gas-Fired Water Heater

Complete Thermal Exchange Technology

Developed from direct-contact water heating science, which was first introduced more than two decades ago, complete thermal exchange technology has revolutionized high-efficiency water heating methods. Today, the technology used in the Armstrong Flo-Direct® enjoys a proven record and has rapidly become the new standard in high-efficiency water heating and energy savings.

While traditional direct-contact water heating can offer significant energy savings when compared to a conventional steam boiler system, the Flo-Direct® direct gas-fired water heater offers an unparalleled 99.7% high heat value (110% approx. low heat value) efficiency rating* throughout each phase of its operation cycle.

The sustained operational efficiency of Armstrong Flo-Direct® direct gas-fired water heater creates the most energy efficient method of hot water production currently available.

No Scale Build-Up

The unique design of the Flo-Direct® direct gas-fired water heater prevents scale build-up because there are no "hot spots" internally or externally, and because calcium is prevented from completely falling out of suspension during operation. As a result, the mineral content of the influent water and the effluent water will be equal.


Armstrong Flo-Direct® achieves new standards for gas-fired water heaters

Older designs and traditional methods of direct-contact water heater technology could not provide the benefits of efficient thermal exchange. The technology in the Armstrong Flo-Direct® direct gas-fired water heater meets the following standards:

- Flo-Direct® maintains a minimum of 99.7% high heat value (110% approx low heat value) efficiency in all modes of operation, not just under optimal conditions.
- Flo-Direct® heaters have multiple thermal passes. Water and the combustion gases (or heat from the combustion) repeatedly come in contact. This ensures that the maximum amount of heat or energy from combustion is transferred to the water.
- Flo-Direct® features a dry combustion chamber. This is vital to maintaining complete combustion at all times during operation.
- 4. Flo-Direct® units maintain complete combustion at all times.
- Flo-Direct® units must have an integral water quality integrity system. Operational procedures must be in place to ensure that effluent water quality is equal to the influent water quality.

Complete combustion equals complete water quality

While many traditional methods of direct-contact water heating spray water directly on the flame (sometimes called "flame quenching", Flo-Direct®, using complete thermal exchange technology, avoids this process altogether. According to the Industrial Heating Equipment Association's Combustion Technology Manual, flame quenching promotes incomplete combustion, and produces alcohols, aldehyde, formic acid, higher order acids, carbon monoxide, as well as carbon dioxide and water vapor. Technology in the Armstrong Flo-Direct® maintains 99.7% high heat value* (110% approx. low heat value) combustion efficiency, while maintaining water quality at all times.



Global Water Quality Standards

Armstrong Flo-Direct® direct gas-fired water heating technology significantly limits the effluent water chemical additives typically attributed to other process water heating systems.

Our unique water heating process deaerates the water significantly. Independent third party testing has verified that this technology can actually remove some chemical constituents from the influent water.

NSF test results show that the effluent water from an Armstrong Flo-Direct® heater meets US, European Union and PRC bottled drinking water standards* and has been tested and documented as fully compliant with:

- USFDA The United States Food and Drug Administration, Code of Federal Regulations Bottled Water Standard: Chapter I, Title 21, Part 165, Subpart B, Section 165.110.
- EU-TRW The European Union Directives(s) Treated Waters: 98/83/EC.
- People's Republic of China Standards for Drinking Water: GB5749-2006
- * Statement presumes influent water also meets listed standards.

Flo-Direct® Gas-Fired Water Heater



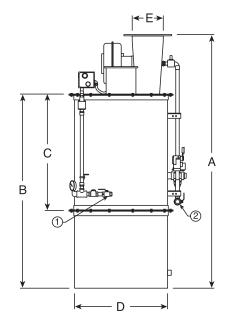
| Specifications | | | | | | | |
|---|--|--|--|--|--|--|--|
| Gas Supply Pressure | 2 - 6 psig / 0.14 - 0.41 barg | | | | | | |
| Dynamic Water Supply Pressure | Constant water pressure (+/-5 psi variation maximum) within a minimum of 30 psig/2 barg and a maximum of 100 psig/6.8 barg range is required for optimum performance | | | | | | |
| Maximum Inlet Water Temperature | 100°F (38°C) | | | | | | |
| Minimum Inlet Water Temperature | 32°F (0°C) | | | | | | |
| Maximum Effective Outlet Temperature | 185°F (85°C) | | | | | | |

| Materials | |
|--------------------------|--|
| Upper and Lower Canister | Type 304 Stainless Steel #10 Glass Finish |
| Inlet Gas Train Piping | Malleable Iron with Standard Yellow Finish |
| Inlet Water Train Piping | Purge-Welded Stainless Steel |
| Spray Ring | Stainless Steel |
| Canister Gaskets | Warco White |
| Pall Rings | Type 304 Stainless Steel |

Optional/Custom materials of construction available upon request.

| Standard Sizing Formulas | Standard Formula Key | | | | | |
|--|--|--|--|--|--|--|
| $\frac{\text{gpm}}{2} \times \Delta T = AFD \text{ Model}$ | gpm = Gallons per minute | | | | | |
| (AFD Model) $\times 2$ = gpm | $\Delta T = Temperature rise (°F)$ | | | | | |
| ΔT (AFD Model) x 2 = ΔT gpm | AFD = Armstrong Flo-Direct® (e.g., 1000, 5000) | | | | | |
| (AFD Model) X 2 - Al gpill | | | | | | |

| Metric Sizing Formulas | Metric Formula Key |
|--|--|
| $\frac{\text{lpm}}{2} \times \Delta T = AFD \text{ Model}$ | Ipm = Liters per minute |
| (AFD Model) x 4.2 = lpm | ΔT = Temperature rise (°C) |
| ΔT (AFD Model) x 4.2 = ΔT lpm | AFD = Armstrong Flo-Direct® (e.g., 1000, 5000) |



| Flo-Dire | Flo-Direct® Dimensions and Weights | | | | | | | | | | | | | | | | |
|----------|------------------------------------|----|-------|----|------------|------|-----|------|-----|------|----|------|--------|-------|--------|------|------------|
| Model | Connections | | | | Dimensions | | | | | | | | | W-:L4 | | | |
| | 1 | | 2 | | Α | | В | | С | | D | | E | | Weight | | BTU/hr |
| | in | mm | in | mm | in | mm | in | mm | in | mm | in | mm | in | mm | lв | kg | |
| 1000 | 1 | 25 | 1 | 25 | 95 | 2413 | 71 | 1803 | 39 | 991 | 24 | 610 | 8 | 203 | 825 | 375 | 1,000,000 |
| 1500 | 1 | 25 | 1 | 25 | 97 | 2464 | 73 | 1854 | 41 | 1041 | 26 | 660 | 8 | 203 | 850 | 386 | 1,500,000 |
| 2000 | 1-1/2 | 40 | 1-1/2 | 40 | 100 | 2540 | 76 | 1930 | 44 | 1118 | 30 | 762 | 10-3/4 | 273 | 1500 | 680 | 2,000,000 |
| 3000 | 2 | 50 | 1-1/2 | 40 | 100 | 2540 | 76 | 1930 | 44 | 1118 | 36 | 914 | 12 | 305 | 1600 | 725 | 3,000,000 |
| 5000 | 2-1/2 | 65 | 2 | 50 | 127 | 3226 | 97 | 2464 | 65 | 1651 | 44 | 1118 | 16 | 406 | 2500 | 1136 | 5,000,000 |
| 6000 | 3 | 80 | 2 | 50 | 132 | 3353 | 100 | 2540 | 70 | 1778 | 47 | 1194 | 18 | 457 | 2900 | 1316 | 6,000,000 |
| 7000 | 3 | 80 | 2 | 50 | 139 | 3531 | 107 | 2718 | 77 | 1956 | 50 | 1270 | 18 | 457 | 3200 | 1455 | 7,000,000 |
| 9000 | 3 | 80 | 2 | 50 | 169 | 4293 | 139 | 3531 | 107 | 2718 | 60 | 1524 | 20 | 508 | 5000 | 2273 | 9,000,000 |
| 10000 | 3 | 80 | 2 | 50 | 181 | 4597 | 151 | 3835 | 119 | 3023 | 61 | 1549 | 20 | 508 | 5200 | 2405 | 10,000,000 |

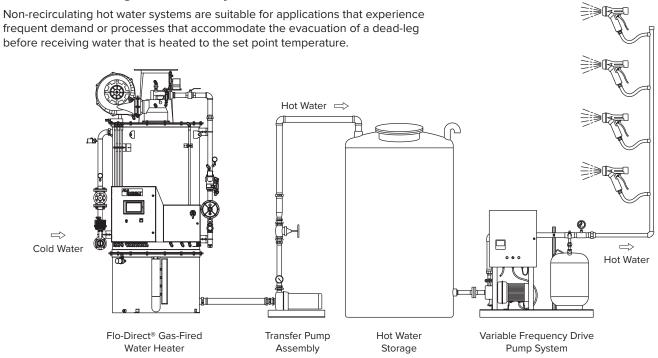
Armstrong Flo-Direct $^{\scriptsize @}$ is available in capacities above 10,000,000 BTU/hr upon request



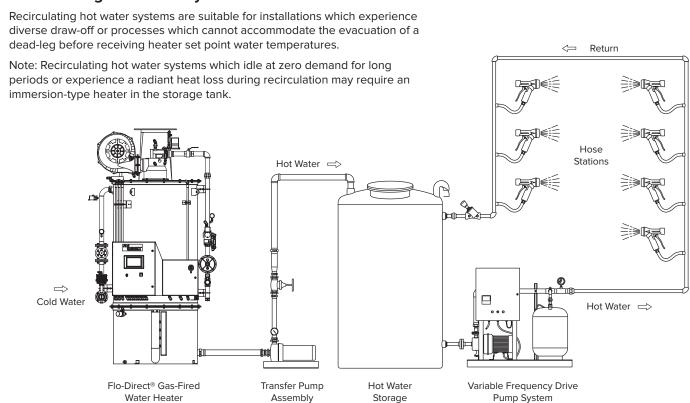
Hot Water Systems

Armstrong Flo-Direct® gas-fired water heaters can be combined with other Armstrong equipment to deliver a wide variety of hot water solutions.

Non-Recirculating Hot Water Systems

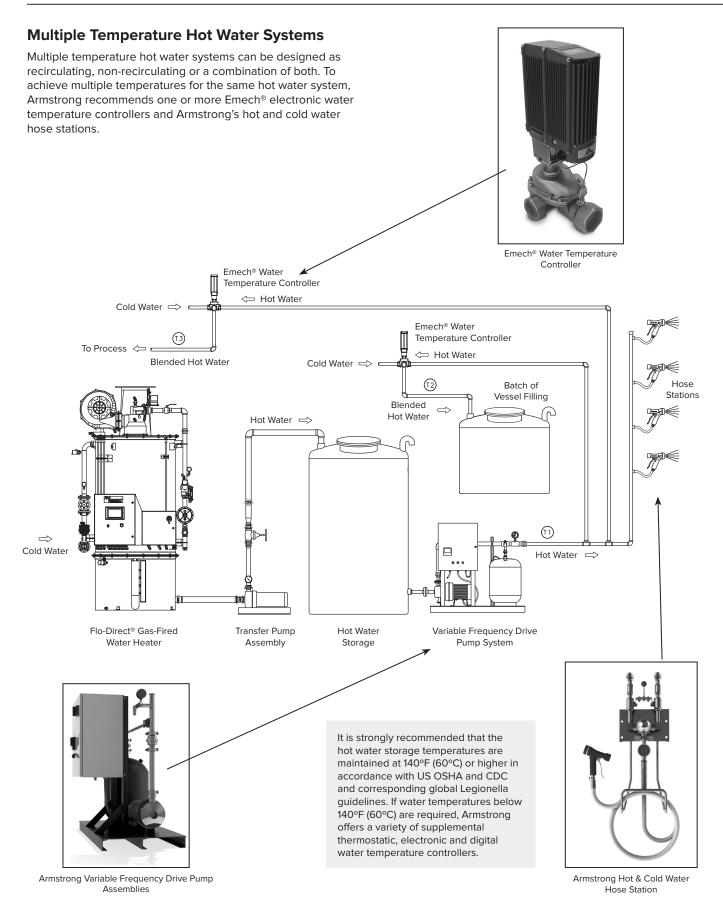


Recirculating Hot Water Systems



Hot Water Systems








Packaged Hot Water Distribution Solutions

Variable Frequency Drive Pump Assemblies

The Armstrong Variable Frequency Drive (VFD) Pump Packages are installed alongside the Flo-Direct® water heater and optional storage tank at a central location to maintain flow and pressure levels at variable usage draw-off points within the hot water distribution system.

Standard and custom designed assemblies are application engineered and configured specifically to the needs of the installation site to provide a complete high-efficiency, low energy consumption hot water solution.



Precision Mixed Water Flow & Temperature Control

Emech® Water Temperature Mixing Unit

Emech® 3-port mixing valves utilize ceramic shear action disc technology to provide tight shut-off, high pressure differential capability, and a long service life.

Fitted with an electronic actuator and integral temperature sensor, Emech® delivers high-performance stand-alone temperature control with \pm 1°F (\pm 0.5°C) accuracy over a 32°F to 212°F (0°C to 100°C) setpoint range.

Emech® Water Temperature Mixing Units offer:

- Five model sizes with flow capacities up to 1,000 GPM (3,800 LPM)
- On-board keypad for valve operation
- Operating inlet temperature range: -13°F to 257°F (-25°C to 125°C)
- Analog (4-20mA) input and output control signals
- Software configurable control settings
- · 316 Stainless Steel construction



Hot & Cold Water Hose Stations



Armstrong Hot & Cold Water Hose Stations

Armstrong Hot & Cold Water Hose Stations replace the basic "mixing Y" type valve with a Model 320 thermostatic mixing valve as the primary water temperature controller.

With the Model 320 mixing valve, you can:

- Change outlet water temperature from full cold to the field-adjustable maximum limit stop in a single handle turn
- Set and lock to a single temperature and maintain outlet temperatures within +/- 2°F (1°C) in the event of inlet pressure and/or temperature fluctuation or change
- Protect the operator with a thermal-shutdown feature if the cold water inlet supply fails

IMPORTANT NOTE: Thermostatic products used by our competitors for this application cannot provide a temperature range from full cold to the field-adjustable maximum limit stop. Nor can they access temperatures within $5^{\circ}F$ ($2^{\circ}C$) of either inlet supply temperature.

Model 3031 - Standard

Model 320 Thermostatic Mixing Valve with integral risers for simultaneous on/off control of both inlet supplies. The unit is supplied fully assembled and pressure tested on a stainless steel wall-mounting plate.

Model 3032 - Standard

Model 320 Thermostatic Mixing Valve with integral risers for simultaneous on/off control of both inlet supplies. The unit is supplied fully assembled and pressure-tested on a stainless steel hose rack.

Model 3033 - Standard


Model 320 Thermostatic Mixing Valve with integral risers for simultaneous on/off control of both inlet supplies. The unit is supplied fully assembled and pressure tested on a stainless steel hose rack.

Model 3033 is supplied with either 25' or 50' of Armstrong "safety yellow" washdown hose, a stainless steel rubber-cushioned spray nozzle with a swivel adapter, and a stainless steel nozzle hook.

Armstrong Hot & Cold Water Hose Stations - Premium

Armstrong Hot & Cold Water Hose Stations Premium series are supplied as above with inlet check valves and a corrosion-resistant nickel plating on all components (excluding the Model 320 valve, which is constructed of heavy-duty industrial chrome).

Models available: 3031S, 3032S, 3033S-25, & 3033S-50.



Model 3033-25



Single Temperature Hose Stations

Armstrong Single Temperature Hose Stations

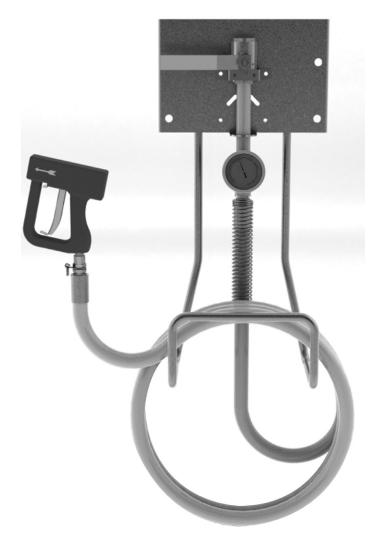
Armstrong Single Temperature Hose Stations are supplied in Type 316 Stainless Steel and are ideal for heavy duty wash down in systems that don't require temperature adjustment at the point of use.

Model 1032 - Standard

Type 316 Stainless Steel full port 3/4" NPT ball valve affixed to a 316 heavy-duty stainless steel hose rack with mounting plate, stainless steel hose strain relief, and a stainless tee outlet thermometer. The unit is supplied fully assembled and pressure tested.

Model 1033 - Standard

As above with 25' Armstrong "safety yellow" washdown hose, stainless steel rubber cushioned spray nozzle with swivel adapter, and stainless steel nozzle hook. The unit is supplied fully assembled and pressure tested.



Model 1033-25



INTELLIGENT SOLUTIONS IN STEAM, AIR, AND HOT WATER

Armstrong International

North America • Latin America • India • Europe / Middle East / Africa • China • Pacific Rim armstronginternational.com